# TEED A VEHICLE ANTH LATCANE ANTHONY LIFTGATES, INC.

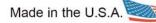
# PARTS

# For Anthony Liftgates Model LA-86





Anthony Liftgates, Inc. 1037 W. Howard Street • P.O. Box 615 • Pontiac, IL 61764-0615 Ph: 815.842.3383 • Fax: 815.844.3612 • Toll Free: 800.482.0003 www.anthonyliftgates.com



Safety Is Your Responsibility

# DANGER

To avoid personal injury or death, carefully read and understand all instructions pertaining to the Anthony Liftgates product. Do not attempt to install, operate, or maintain our product without fully understanding all our instructions and safety precautions. Do not operate or work on a truck or liftgate unless you have read and understand all of the instructions and warnings in the Installation, **Operation**, and Maintenance manual. If any doubt or question arises about the correct or safe method of performing anything found in this or other manuals from Anthony Liftgates, contact your Anthony Liftgates dealer or call the Inside Sales and Service representatives at our main headquarters (815-842-3383). Proper care is your responsibility.

Anthony Liftgates cannot anticipate every possible circumstance that might involve a potential hazard. The warnings in this manual and on the product itself are, therefore, not all inclusive. If tools, procedures, work methods, or operating techniques that are not specifically mentioned by Anthony Liftgates are used, you must satisfy yourself that it is safe for you and for others.

Make sure the product or truck the liftgate is mounted onto will not be damaged or made unsafe by any operation, lubrication, maintenance, or repair procedures that you choose.

DO NOT proceed if any doubt arises about the correct or safe method of performing anything found in this or other Anthony Liftgates manuals. Seek out expert assistance from a qualified person before continuing.

# **A DANGER**

Most accidents involving the operation, maintenance, or repair of products made by Anthony Liftgates occur because the owner/operator failed to observe basic safety rules or operating instructions. An accident can often be avoided by being alert and recognizing potentially hazardous situations. Any individuals operating, maintaining, or repairing products manufactured by Anthony Liftgates should have the necessary training, skills, and tools required to perform the functions properly and safely. The safety information in this manual serves as a basic guide in an attempt to prevent injury or death.

The parts illustrated in the parts drawings are representative of typical parts used in the actual liftgate and may not look exactly like the part(s) on your liftgate. Part numbers and drawings are subject to change without notice. At the bottom of each page is the Anthony Liftgates Inc. Product Support phone number.

- Installation, Operation, Troubleshooting, and Maintenance manual for LA-86 Model Liftgate, Form Number L-601.
- 2. Parts manual for LA-86 Model Liftgate, Form Number L-601P.

#### **Ordering Parts**

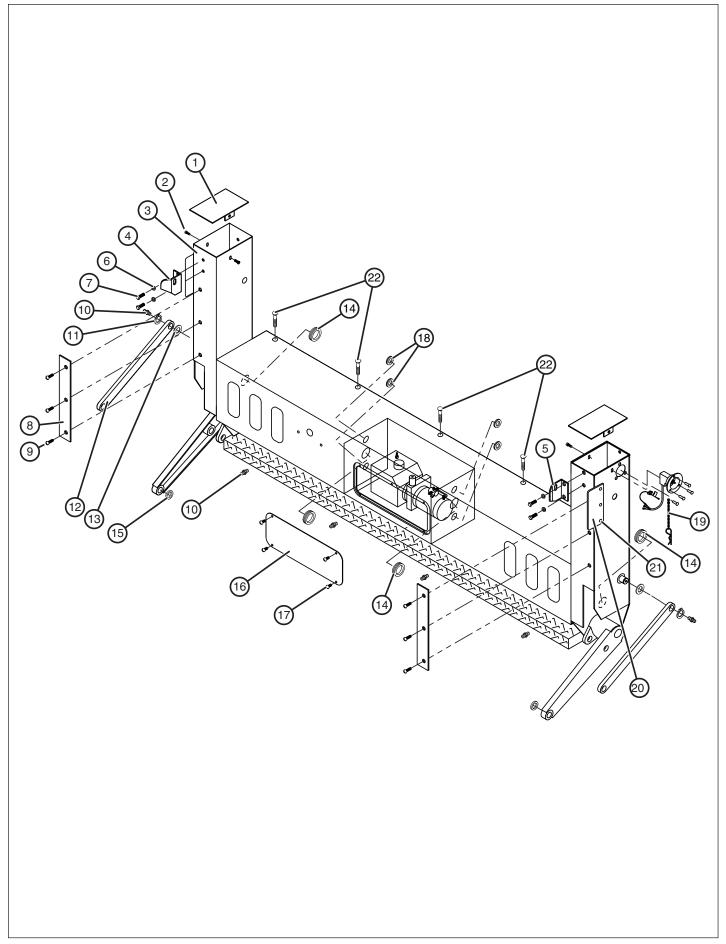
We manufacturer a quality liftgate that requires very little maintenance or repair. However, should a part break or become damaged, our knowledgeable staff can make sure you receive the part(s) to put your liftgate back into operation.

#### **Contact Information**

For replacement decals, questions, or to order parts, contact: Anthony Liftgates, Inc. 1037 West Howard Street Pontiac, Illinois 61764 (815) 842-3383 www.anthonyliftgates.com

#### Base Assembly

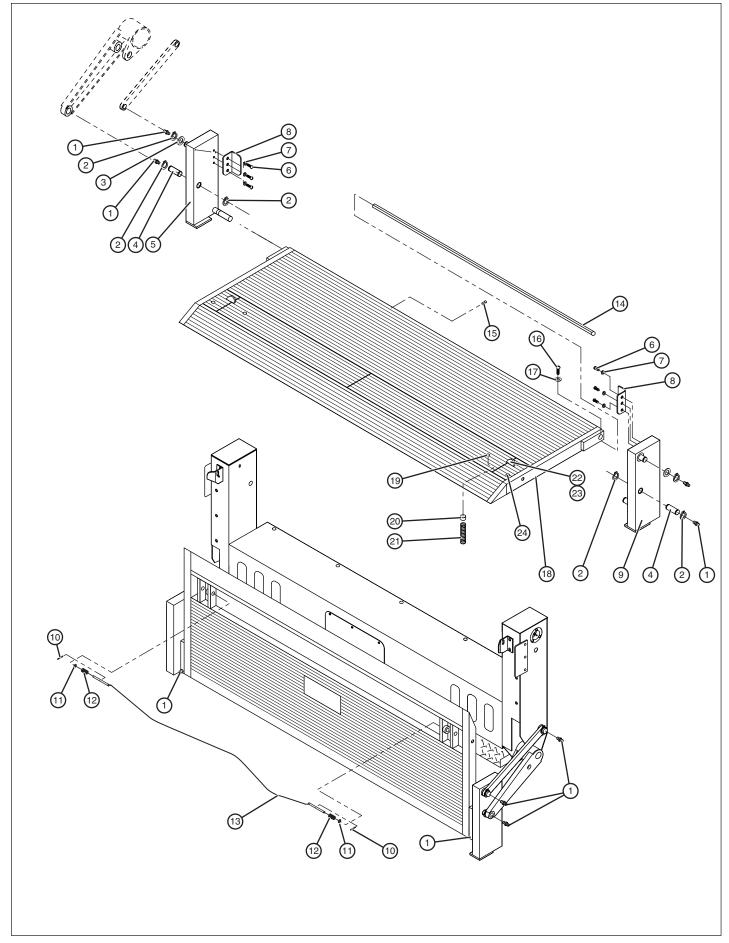
| ltem | Part No.   | Description  | Quantity |
|------|------------|--|----------|
| 1    | A-150889   | Cover, Power Unit  | 2        |
| 2    | A-150159   | Screw, Flanged Self-Tapping  | 4        |
| 3    | A-150962   | Liftbody Weldment  | 1        |
| 4    | A-150826-L | Latch Plate - Streetside (left)  | 1        |
| 5    | A-150826-R | Latch Plate - Curbside (right)   | 1        |
| 6    | 6611       | Lock Washer, 5/16"   | 4        |
| 7    | 5434       | Hex Bolt, 5/16-18 x 3/4" long, Grade 8   | 4        |
| 8    | A-150769   | Nylon Pad (1/8" x 2-1/2" x 15-1/8")  | 2        |
| 9    | A-132090   | Rivet, Stainless Steel, 1/4" diameter  | 6        |
| 10   | 5417       | Grease Fitting (straight, zerk)  | 6        |
| 11   | A-150060   | Retaining Ring, 1"   | 2        |
| 12   | A-150706   | Lifting Arm  | 2        |
| 13   | A-144054   | Flat Washer, 1"  | 2        |
| 14   | A-150062   | Grommet, 1-1/2" ID   | 4        |
| 15   | A-150676   | Bushing, Spacer, 1-1/2" OD x 1" ID   | 2        |
| 16   | A-150252   | Cover (Power Unit)   | 1        |
| 17   | A-132031   | Screw, Button Head Allen, Stainless Steel, 5/16-18 x 34" long  | 4        |
| 18   | A-158101   | Grommet, 7/16" ID  | 4        |
| 19   | A-150163   | Chain and Hook Assembly, Consists of:<br>A-150198, S-Hook<br>A-150069, Chain<br>A-150068, Hairpin Cotter | 1        |
| 20   | A-150946   | Plate  | 2        |
| 21   | A-132030   | Rivot, Aluminum, 3/16" diameter  | 6        |
| 22   | ATU-159    | Bolt - Carriage, 3/8-16 x 1-1/2 long, Grade 8 (only used with bolt-on application)                       | 5        |



## **Serviceable Parts for LA-86**

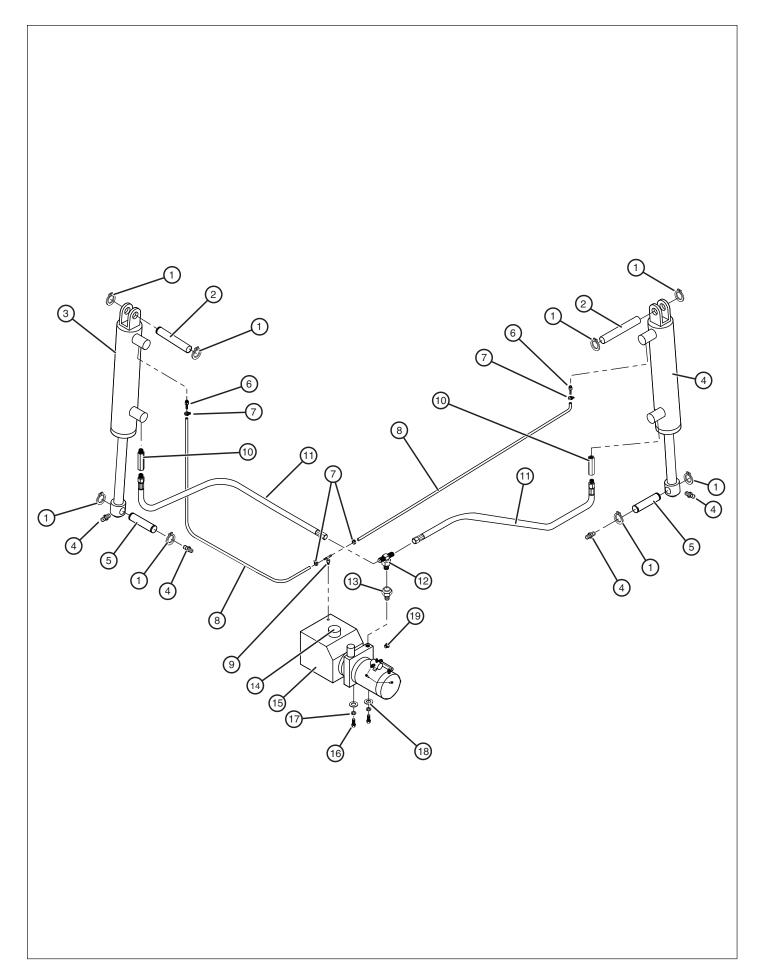
#### Platform Assembly

| ltem | Part No. | Description   | Quantity |
|------|----------|---|----------|
| 1    | 5417     | Grease Fitting (straight, zerk)                               | 6        |
| 2    | A-150060 | Retaining Ring  | 6        |
| 3    | A-144054 | Flat Washer 1"  | 2        |
| 4    | A-150142 | Pin - Connecting Plate (2-13/16" long)                        | 2        |
| 5    | A-150721 | Connecting Plate - Streetside (left)                          | 1        |
| 6    | A-132031 | Screw, Button Head Allen, Stainless Steel, 5/16-18 x 34" long | 6        |
| 7    | 6611     | Lock Washer, 5/16"  | 6        |
| 8    | A-150770 | Platform Stop Angle Plate                                     | 2        |
| 9    | A-150720 | Connecting Plate - Curbside (right)                           | 1        |
| 10   | A-150067 | Cotter Pin  | 2        |
| 11   | A-150065 | Flat Washer, 1/2"   | 2        |
| 12   | A-150066 | Spring  | 2        |
| 13   | A-150761 | Cable Assembly, Platform Latch                                | 1        |
| 14   | A-150722 | Torsion Bar   | 1        |
| 15   | A-132025 | Set Screw, 3/8-16 x 1/2" long                                 | 1        |
| 16   | 2019     | Bolt, 3/8-16 x 2" long  | 2        |
| 17   | 2054     | Lock Washer, 3/8"   | 2        |
| 18   | SG-1027  | Platform (85 x 41 + 6)  | 1        |
| 19   | 2145     | Bolt, Flange, 5/16-18   | 2        |
| 20   | A-150910 | Guide, Spring   | 2        |
| 21   | A-150911 | Spring  | 2        |
| 22   | A-150903 | Cart Stop Latch   | 2        |
| 23   | A-150904 | Cart Stop Latch Spring  | 2        |
| 24   | 6608     | Bolt, 5/16-18 x 1" long                                       | 2        |



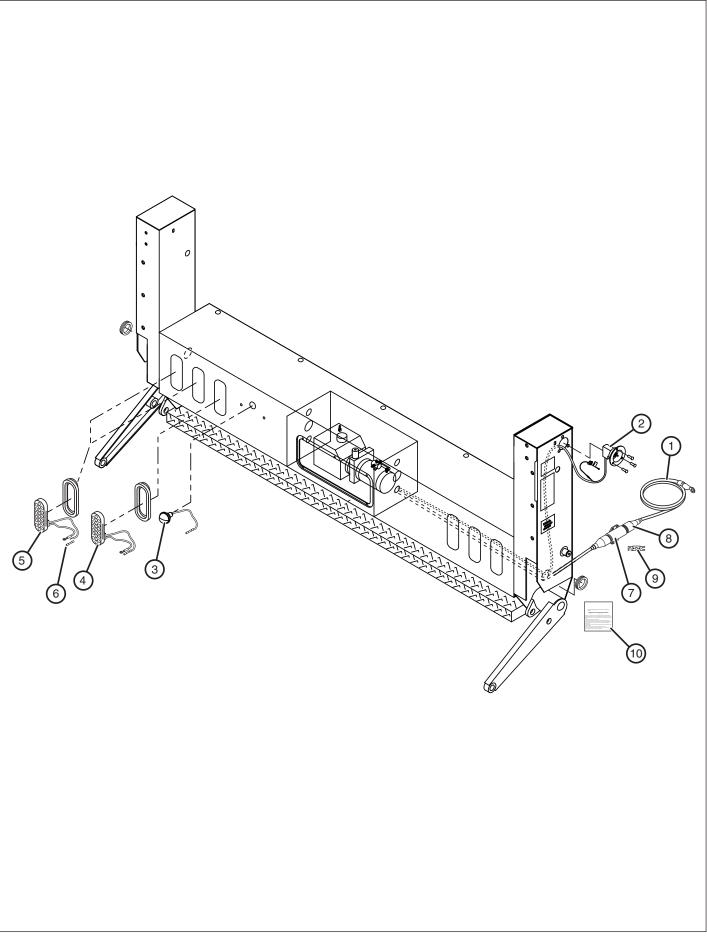
## Hydraulic System

| ltem | Part No.             | Description   | Quantity |
|------|----------------------|---|----------|
| 1    | A-150060             | Retaining Ring, 1"                                      | 8        |
| 2    | A-150143             | Pin - Upper Cylinder                                    | 2        |
| 3    | A-150963<br>A-130135 | Hydraulic Lift Cylinder<br>Seal Kit, Hydraulic Cylinder | 2        |
| 4    | 5417                 | Grease Fitting (straight, zerk)                         | 4        |
| 5    | A-150144             | Pin - Lower Cylinder                                    | 2        |
| 6    | A-130162             | Fitting, Barbed Return Vent                             | 2        |
| 7    | A-170260             | Stainless Steel Hose Clamp (7/32" MIN 5/8" MAX.)        | 4        |
| 8    | A-150762             | Air Return (vent) Hose (one 80' and one 64")            | 1        |
| 9    | A-130029             | Fitting, Tee, Barbed Return Vent                        | 1        |
| 10   | A-150100             | Valve - Flow Control (1.5 pgm)                          | 2        |
| 11   | A-130287             | Hose, High-Pressure Hydraulic                           | 2        |
| 12   | A-130151             | Fitting, Tee, High-Pressure                             | 1        |
| 13   | A-130189             | Fitting, High-Pressure Swivel                           | 1        |
| 14   | A-130033             | Fill Cap, Vented  | 1        |
| 15   | A-130116             | Power Pack 12 Volt DC (Monarch/Bucher)                  |          |
| 16   | 764<br>A-132051      | Bolt, 3/8 x 3/4" lg.<br>Bolt, M10 x 1.5 20 mm long      | 2        |
| 17   | 2054<br>A-132052     | Lock Washer, 3/8"<br>Lock Washer, 10 mm                 | 2        |
| 18   | 2058                 | Flat Washer 3/8"  | 2        |
| 19   | A-130063             | Plug  | ,        |



#### Electrical System

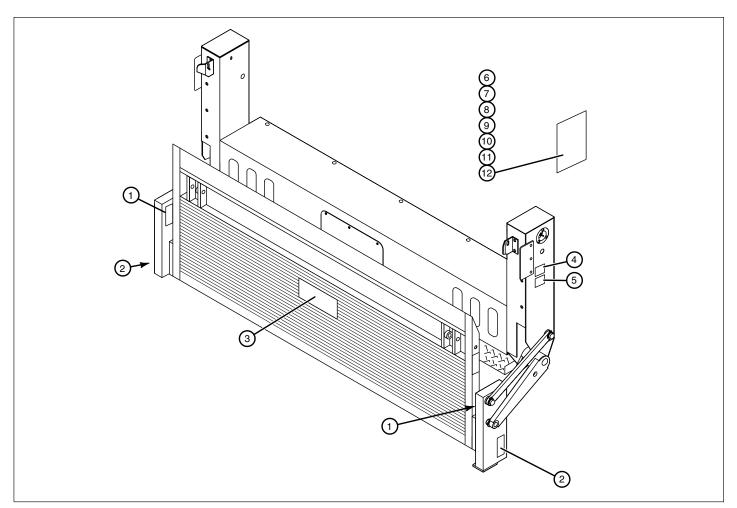
| ltem | Part No.  | Description   | Quantity    |
|------|-----------|---|-------------|
| 1    | A-133091  | Power Cable, 4 Gauge, with 200 Amp Fuse Assembly  | 1           |
| 2    | A-135102  | Toggle Switch Assembly (Up & Down) with Recessed Switch Plate<br>A-150455 Recessed Switch Plate - Steel (only)<br>A-150437, Fuse Holder<br>A-150438, Fuse, 10 Amp<br>A-131001, Decal, Fuse Holder | 1           |
| 3    | A-150091  | License Plate Light   | 1           |
| 4    | AR-18-154 | Light - Clear, Back-up (w/grommet & wiring harness)   | 2           |
| 5    | AR-18-153 | Light - Red, Stop, Tail & Turn (w/grommet & wiring harness)   | 4           |
| 6    | A-150465  | Connector, Electrical Wire, Back Up and Tail Lights   | As Required |
| 7    | A-133062  | Fuse Holder Assembly  | 1           |
| 8    | A-133048  | Rubber Boot, Seal   | 2           |
| 9    | A-133063  | Fuse, 150 Amp   | 1           |
| 10   | A-131036  | Decal, Fuse Change Procedure  | 1           |



# **Serviceable Parts for LA-86**

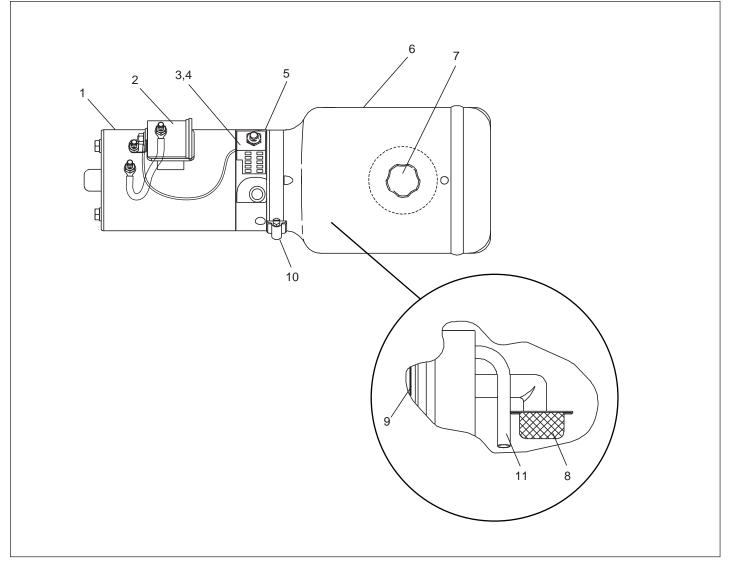
#### Decals

| ltem | Part No. | Description  | Quantity |
|------|----------|--|----------|
| 1    | ATU-146  | Decal - "Stand Clear" (shipped loose for attachment to vehicle)                | 2        |
| 2    | AR-18-76 | Decal - "Caution: Pinch Point"   | 2        |
| 3    | 998420   | Decal, "Anthony"   | 1        |
| 4    | A-150601 | Decal - "Made In America"  | 1        |
| 5    | A-131026 | Decal, "Zero Leak Concept"   | 1        |
| 6    | A-131065 | Decal - "Maximum Capacity 1900#" (shipped loose for attachment to vehicle)     | 1        |
| 7    | A-131113 | Decal - "Operation" (shipped loose for attachment to vehicle)                  | 1        |
| 8    | Q-003013 | Decal - "Urgent Warning" (shipped loose for attachment to vehicle)             | 1        |
| 9    | A-131017 | Decal - "Disengage Latch" (shipped loose for attachment to vehicle)            | 1        |
| 10   | A-131028 | Decal - "Weld Warning" (shipped loose for attachment to vehicle)               | 1        |
| 11   | A-150238 | Decal - "Notice, Circuit Protection" (shipped loose for attachment to vehicle) | 1        |
| 12   | ATU-141  | Decal - "Secure Latch" (shipped loose for attachment to vehicle)               | 1        |
| NS   | A-131036 | Decal, Heavy Plastic - "Fuse Changing Procedure" (attached to power cable)     | 1        |
| NS   | A-150887 | Decal Kit and Instruction Package (contains all decals and Operation Manual)   | 1        |



#### A-130116 Power Unit

| ltem | Part No. | Description                  |
|------|----------|------------------------------|
| 1    | A-150018 | Motor                        |
| 2    | ATU-120  | Motor Start Solenoid         |
| 3    | A-130272 | Lowering Valve with Coil     |
| 4    | ATU-585  | Lowering Coil                |
| 5    | A-130156 | Pump                         |
| 6    | A-150635 | Plastic Reservoir            |
| 7    | A-130033 | Plastic Reservoir Cap        |
| 8    | A-150015 | Suction Filter               |
| 9    | A-150019 | O-ring for Plastic Reservoir |
| 10   | ATU-565  | Clamp, Plastic Reservoir     |
| 11   | A-150016 | Suction Tube                 |
|      |          |                              |



# NOTES



Anthony Liftgates, Inc. 1037 W. Howard Street • P.O. Box 615 • Pontiac, IL 61764-0615 Ph: 815.842.3383 • Fax: 815.844.3612 • Toll Free: 800.482.0003 www.anthonyliftgates.com

Form No. L-601P Revision 09/11